

(4

 $\triangleleft$ 

Ļ

ECTION

(4)

15 7/8'

(9) LATCH: ZINC PLATED STEEL SLAM LATCH, HOLDS COVER CLOSED

TID PULL HANDLE: INTERIOR PULL DOWN HANDLE, SAFETY YELLOW

- WIDTH X LENGTH DIMENSIONS ARE MEASURED INSIDE CURB TO INSIDE

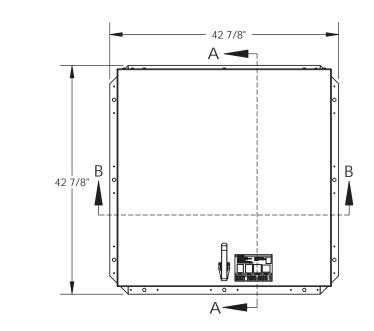
CURB. THE WIDTH IS HINGE TO LATCH AND LENGTH IS HINGED SIDE.

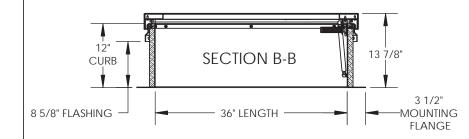
-WHEN INSTALLING ON A PITCHED ROOF UP TO 7:12, THE HINGE

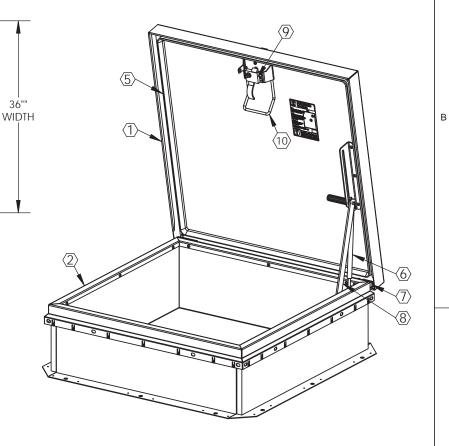
SIDE(LENGTH)MUST BE PARALLEL TO THE SLOPE.

ROOF HATCH SIZE 36" (WIDTH) x 36" (LENGTH)

AGAINST 20PSF WIND UPLIFT, INTERIOR AND EXTERIOR TURN HANDLES WITH







## А SPECIFICATIONS:

В

(1) COVER: 11GA (.090) ALUMINUM , STIFFENED TO WITHSTAND A LIVE LOAD OF 40PSF WITH A MAX DEFLECTION OF 1/150 OF THE SPAN.

2 CURB: 11GA (.090)ALUMINUM CURB COUNTERFLASH WITH EZ TABS.

3 FINISH: MILL

(4) INSULATION: 1" POLYISO R-6 (5.6 LTTR)IN CURB,

1" POLYSTYRENE R-4 (3.8 LTTR)IN COVER.

(5) GASKET: EXTRUDED EPDM RUBBER ADHESIVE BACKED GASKET SEAL COUNTINUOUS AROUND COVER.

6 SPRING: GAS SPRING WITH DAMPER FOR SMOOTH, CONTROLLED, COUNTERBALANCED LIFT ASSISTANCE.

 $\langle \overline{\jmath} \rangle$  HINGE: PINTLE HINGE WITH STAINLESS STEEL HINGE PINS.

CLEAR OPENING 28"(WIDTH) x 35 1/2" (LENGTH) ROUGH OPENING 36" (WIDTH) x 36" (LENGTH) (8) HOLD OPEN ARM: ZINC PLATED STEEL AUTOMATIC HOLD OPEN ARM LOCKS

COVER IN FULLY OPEN POSITION WITH RED POLYPROPYLENE GRIP HANDLE PULL RELEASE. PROPRIETARY AND CONFIDENTIAL: THE INFORMATION CONTAINED IN THIS DRAWING IS THE SOLE PROPERTY OF BABCOCK-DAVIS. ANY REPRODUCTION IN PART OR AS A WHOLE WITHOUT THE WRITTEN PERMISSION OF BABCOCK-DAVIS IS PROHIBITED.

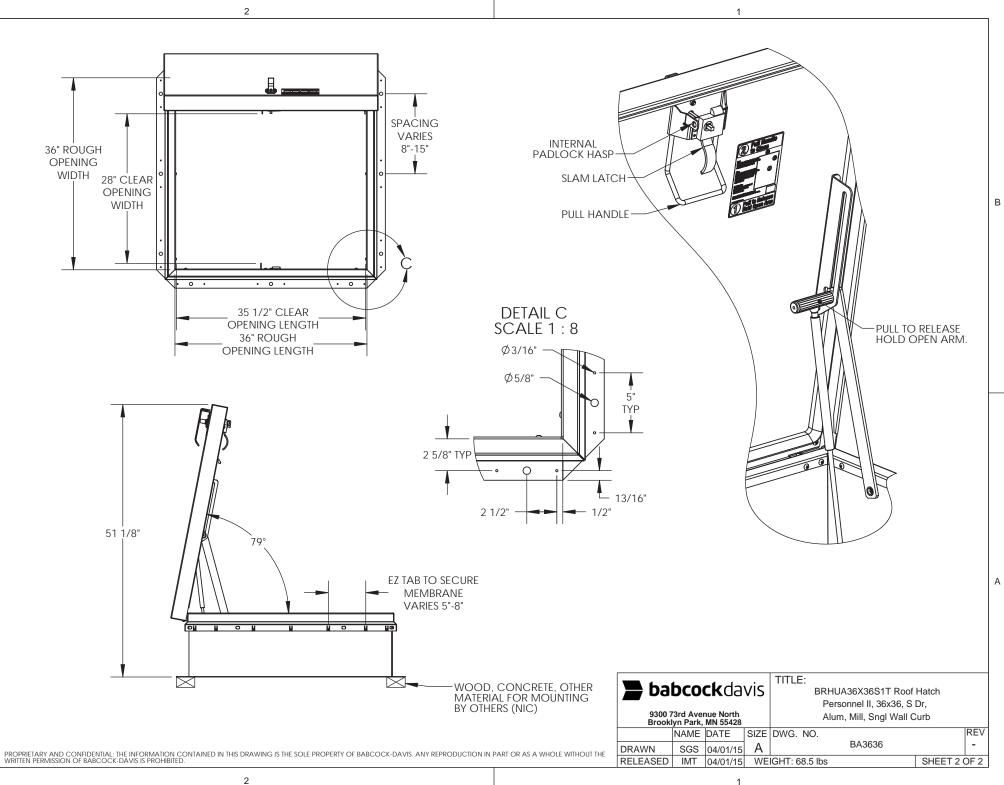
PADLOCK HASPS.

POWDER COAT

NOTES:

PRC	JFCT:				
ARCHITECT:					
CONTRACTOR:					
QTY:					
PART:			BA3636		
<b>babcock</b> davis 9300 73rd Avenue North Brooklyn Park, MN 55428			TITLE: BRHUA36X36S1T Roof Hatch Personnel II, 36x36, S Dr, Alum, Mill, Sngl Wall Curb		
NAI	ME DATE	SIZE	DWG. NO.		REV
DRAWN SC	S 04/01/15	Α	BA3636 -		
RELEASED IMT 04/01/15 WEI			IGHT: 68.5 lbs	SHEET 1	OF 2

А



2

В

А